LETTERS 2013 Vol. 15, No. 4 852–855

ORGANIC

N-Bromosuccinimide/ 1,8-Diazabicyclo[5.4.1]undec-7-ene Combination: β -Amination of Chalcones via a Tandem Bromoamination/ Debromination Sequence

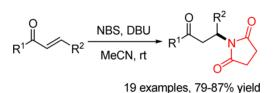
Ying Wei,[†] Shaoxia Lin,[†] Fushun Liang,^{*,†,‡} and Jingping Zhang[†]

Department of Chemistry, Northeast Normal University, Changchun 130024, China, and Key Laboratory for UV-Emitting Materials and Technology of Ministry of Education, Northeast Normal University, Changchun 130024, China

liangfs112@nenu.edu.cn

Received December 26, 2012

ABSTRACT



A one-pot cascade transformation of chalcones into β -imidoketones has been developed, in which NBS provides both electrophilic bromine and nucleophilic nitrogen sources, and DBU functions as a nucleophilic reagent to activate NBS to be a more electrophilic bromine species and to further remove the bromine of α -bromoketones. The whole process involves tandem bromoamination and debromination, which represents a unique example of preparing β -aminoketones by the reaction of chalcones with the NBS/DBU combination.

 β -Aminoketones are highly valuable molecules regarding their vast applications as building blocks of drugs and biologically active compounds.¹ Conventional approaches for the synthesis of β -aminoketones include the Mannich reaction of methyl ketones with an amine and paraformaldehyde,² amination of β -haloalkyl ketones, and aza-Michael addition of an appropriate *N*-nucleophile to an α,β -unsaturated ketone.³ To date, some new methods have been developed for the synthesis of β -aminoketones.^{4–7} For example, the Gomtsyan group reported the addition of vinyl Grignard reagents to *N*-methoxyamides.⁴ Tu and co-workers developed an aziridino alcohol rearrangement (semipinacol rearrangement) as an efficient approach toward β -aminoketones.⁵ Additionally, the *N*-heterocyclic carbene mediated reaction of enals with aziridines⁶ and the CuBr/TBHP catalyzed reaction of silyl enol ethers and *N*,*N*-dimethylaniline⁷ have been recently presented. Although a variety of methods have been reported, further development of more efficient and atom-economical routes

[†] Department of Chemistry.

^{*} Key Laboratory for UV-Emitting Materials and Technology of Ministry of Education.

^{(1) (}a) Buchi, G.; Gould, S. J.; Naf, F. J. Am. Chem. Soc. **1971**, 93, 2492. (b) Traxler, P.; Trinks, U.; Buchdunger, E.; Mett, H.; Meyer, T.; Müller, M.; Regenass, U.; Rösel, J.; Lydon, N. J. Med. Chem. **1995**, 38, 2441. (c) Cardillo, G.; Tomasini, C. Chem. Soc. Rev. **1996**, 25, 117. (d) Devine, P. N.; Heid, R. M.; Tschaen, D. M. Tetrahedron **1997**, 53, 6739.

^{(2) (}a) Arend, M.; Westermann, B.; Risch, N. Angew. Chem., Int. Ed. 1998, 37, 1044. (b) Kobayashi, S.; Ishitani, H. Chem. Rev. 1999, 99, 1069.
(c) Miura, K.; Tamaki, K.; Nakagawa, T.; Hosomi, A. Angew. Chem., Int. Ed. 2000, 39, 1958.

^{(3) (}a) Perlmutter, P. Conjugate Addition Reactions in Organic Synthesis; Pergamon Press: Oxford, 1992. (b) Bartoli, G.; Bosco, M.; Marcantoni, E.; Petrini, M.; Sambri, L.; Torregiani, E. J. Org. Chem. 2001, 66, 9052.
(c) Wabnitz, T. C.; Spencer, J. B. Tetrahedron Lett. 2002, 43, 3891.
(d) Srivastava, N.; Banik, B. K. J. Org. Chem. 2003, 68, 2109.

^{(4) (}a) Gomtsyan, A. Org. Lett. 2000, 2, 11. (b) Gomtsyan, A.; Koening, R. J.; Lee, C.-H. J. Org. Chem. 2001, 66, 3613.

^{(5) (}a) Wang, B. M.; Song, Z. L.; Fan, C. A.; Tu, Y. Q.; Shi, Y. Org. Lett. 2002, 4, 363. (b) Song, Z. L.; Wang, B. M.; Tu, Y. Q.; Fan, C. A.; Zhang, S. Y. Org. Lett. 2002, 5, 2319. (c) Song, Z. L.; Fan, C. A.; Tu,

<sup>Y. Q. Chem. Rev. 2011, 111, 7523.
(6) Yadav, L. D. S.; Rai, V. K.; Singh, S.; Singh, P. Tetrahedron Lett.</sup>

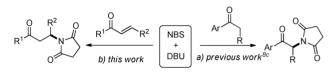
^{(3) (51, 1657.}

^{(7) (}a) Huang, L, H.; Zhang, X. B.; Zhang, Y. H. *Org. Lett.* **2009**, *4*, 363. (b) Gao, R. L.; Yi, C. S. *ACS Catal.* **2011**, *1*, 544.

to β -aminoketones still remains a hot topic in modern organic synthesis.

In our research on halogen (e.g., halogenation, halonium, hypervalent halogen, and halogen bond) mediated organic reactions,⁸ we recently reported a one-pot cascade reaction of methyl ketones with the NBS/DBU combination affording α -aminoketones (Scheme 1a).^{8c} In this reaction. NBS plays a dual role in providing both electrophilic bromine and nucleophilic nitrogen sources, and DBU functions as a base to deprotonate methyl ketones to be enolates and a nucleophilic promoter to activate NBS to be a more electrophilic bromine species. In our continued work, we became interested in exploring the reaction with chalcone substrates. As a result, β -aminoketones were achieved via a domino bromoamination/debromination sequence, which provides a convenient and economic route toward β -aminoketones (Scheme 1b). This represents a unique example of preparing β -aminoketones by the reaction of chalcones with the NBS/DBU combination.9

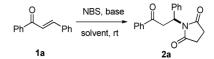
Scheme 1. α - vs β -Aminoketones by a Combination of NBS and	Ļ
DBU	



Initially, the model reaction of chalcone 1a with NBS was examined under basic conditions (Table 1). No reaction occurred in CH₂Cl₂ at rt, by the utilization of NaOH, NaOEt, NaH, t-BuOK, and DABCO as the base (entries 1-5). Gratifyingly, the reaction with DBN or DBU (1.2 equiv)¹⁰ as the base in CH₂Cl₂ gave 1-(3-oxo-1,3-diphenylpropyl)pyrrolidine-2,5-dione (2a) in 75% and 78% yield, respectively (entries 6 and 7). When THF, toluene, and DMF were selected as the solvent, the yields decreased (entries 8, 9, and 11). Among all the solvents tested, MeCN was the most efficient, affording 2a in 81% yield (entry 10). One can see that DBU and DBN worked well in the onepot amination reaction while other bases were inefficient. The reason for this may be attributed to the activation of NBS by DBU or DBN to be a more electrophilic bromine species via halogen bond interaction.^{11,12} Additionally, NIS and NCS showed similar reactivity to NBS.

Under the optimized conditions (Table 1, entry 10), a range of reactions were carried out with various chalcones

Table 1. Optimization of the Reaction Conditions^a



entry	base	solvent	$egin{array}{c} {f 2a} ext{ yield} \ (\%)^b \end{array}$
1	NaOH	CH_2Cl_2	n.r.
2	NaOEt	CH_2Cl_2	n.r.
3	NaH	CH_2Cl_2	n.r.
4	t-BuOK	CH_2Cl_2	n.r.
5	DABCO	CH_2Cl_2	n.r.
6	DBN	CH_2Cl_2	75
7	DBU	CH_2Cl_2	78
8	DBU	THF	67
9	DBU	toluene	51
10	DBU	MeCN	81
11	DBU	\mathbf{DMF}	70

^{*a*} Reactions were carried out with **1a** (1.0 mmol), NBS (1.2 equiv), and base (1.2 equiv) in solvent (2.0 mL) for 12 h. ^{*b*} Isolated yield.

Table 2. Tandem Reactions of Chalcones with NBS and DBU Combination^a

$$R^{1}$$
 R^{2} R^{2

entry	1	\mathbb{R}^1	\mathbb{R}^2	2	yield $(\%)^b$
1	1a	Ph	Ph	2a	81
2	1b	Ph	$4 - MeC_6H_4$	2b	84
3	1c	Ph	$4-MeOC_6H_4$	2c	83
4	1d	Ph	$3,4-O_2CH_2Ph$	2d	84
5	1e	Ph	$2\text{-ClC}_6\text{H}_4$	2e	79
6	1 f	Ph	$4-ClC_6H_4$	2f	82
7	1g	Ph	$4\text{-BrC}_6\text{H}_4$	$2\mathbf{g}$	81
8	1h	Ph	$4-FC_6H_4$	2h	83
9	1i	Ph	$2-NO_2C_6H_4$	2i	79
10	1j	Ph	$3-NO_2C_6H_4$	2j	80
11	1k	Ph	2-furyl	2k	80
12	11	Ph	2-thienyl	21	85
13	1m	Ph	t-Bu	2m	81
14	1n	$4\text{-BrC}_6\text{H}_4$	Ph	2n	87
15	10	$4-ClC_6H_4$	Ph	20	86
16	1p	$4 - MeOC_6H_4$	Ph	2p	82
17	1q	$4 - MeC_6H_4$	Ph	2q	81
18	1r	2-naphthyl	Ph	2r	85
19	1s	2-pyridyl	Ph	2s	84

^{*a*} Reactions were carried out with 1 (1.0 mmol), NBS (1.2 equiv), and DBU (1.2 equiv) in MeCN (2.0 mL) for 12 h. ^{*b*} Isolated yield.

1 and NBS (1.2 equiv) in the presence of DBU (1.2 equiv) in MeCN (Table 2). The reactions proceeded smoothly to afford the corresponding β -imidoketones **2a**-**s** in moderate to high yields (79–87%). The R² group of substrate

^{(8) (}a) Wei, Y.; Lin, S.; Zhang, J.; Niu, Z.; Fu, Q.; Liang, F. *Chem. Commun.* **2011**, 47, 12394. (b) Wei, Y.; Lin, S.; Xue, H.; Liang, F.; Zhao, B. *Org. Lett.* **2012**, 14, 712. (c) Wei, Y.; Lin, S.; Liang, F. *Org. Lett.* **2012**, 14, 4202. (d) Zhang, J.; Wei, Y.; Lin, S.; Liang, F.; Liu, P. *Org. Biomol. Chem.* **2012**, 10, 9237.

⁽⁹⁾ Generally, the reaction of α , β -unsaturated enones with NBS gave haloaminated products under acidic conditions, most often with external amino sources. Examples with the imido moiety from NBS itself are rare. For such a recent example of vicinal haloimination of enecarbamates with NBS catalyzed by phosphate salt, see: Alix, A.; Lalli, C.; Retailleau, P.; Masson, G. J. Am. Chem. Soc. **2012**, *134*, 10389.

⁽¹⁰⁾ It was found that a catalytic amount (e.g., 0.2 equiv) of DBU was not enough to drive the reaction to completion.

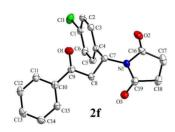
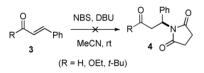


Figure 1. ORTEP drawing of 2f.

1 may be either electron-rich (entries 1–4) or electrondeficient aryl (entries 5–10), heteroaryl (entries 11 and 12), and alkyl groups (entry 13). The R¹ substituents were also broad, including electron-deficient aryl (entries 14 and 15), electron-rich aryl (entries 16 and 17), naphthyl (entry 18), and heteroaryl (entry 19). The structure of **2f** was confirmed by the single-crystal X-ray diffraction (Figure 1).¹³ The scope of the reaction was further explored in regard to α,β -unsatured enone substrates (Scheme 2). Nevertheless, when cinnamaldehyde (R = H), ethyl cinnamate (R = OEt), and 4,4-dimethyl-1-phenylpent-1-en-3-one (R = *t*-Bu) were subjected to otherwise identical conditions, no desired products were obtained.¹⁴

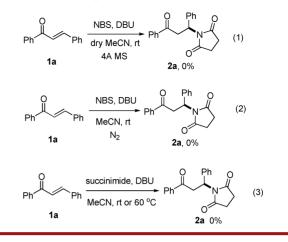
Scheme 2. Further Scope Exploration



To gain insight into the mechanism, several control experiments were performed (Scheme 3). In order to explore the influence of water in the reaction system, the reaction of chalcone **1a** and NBS/DBU was conducted in dry MeCN, along with the addition of 4 Å MS (eq 1). As a result, product **2a** was not observed with intact substrate **1a** retractable. It was thus concluded that a trace amount of water is crucial for the reaction to proceed. Furthermore, no reaction took place if the same reaction was performed in wet MeCN under a N₂ atmosphere (eq 2). This

(12) A highly polar complex might be formed, as observed on the TLC plate, in the mixture of NBS and DBU in solution.

Scheme 3. Control Experiments



indicated that dioxygen in air might facilitate the reaction, although the reason was still unclear.¹⁵ Comparatively, the mixture of chalcone **1a**, succimide (1.2 equiv), and DBU (1.2 equiv) stirred in MeCN either at rt or at 60 °C did not give the β -imidated product **2a** (eq 3). The results indicated that such a transformation cannot be readily achieved via Michael addition, due to the weak nucleophilicity of the corresponding succimide anion.³

On the basis of all the results described above, along with our previous work,^{8c} a plausible mechanism for the β -imidation of chalcones was proposed, as depicted in Scheme 4.¹⁶ First, NBS reacts with DBU to form a 1:1 adduct I via halogen bond interaction,¹¹ which further transforms into a more electrophilic species II.¹⁷ Second, reaction between chalcones and activated bromide II furnishes DBU-stabilized bromonium ion III.^{18,19} Nucleophilic attack of III by the succinimide anion IV leads to the formation of β -imino- α -brominated ketone V. Third,

⁽¹¹⁾ For halogen bond complexes formed between imines and NIS, see: (a) Castellote, I.; Morón, M.; Burgos, C.; Alvarez-Builla, J.; Martin, A.; Gómez-Sal, P.; Vaquero, J. J. *Chem. Commun.* **2007**, 1281. DABCO and NBS, see: (b) Crowston, E. H.; Lobo, A. M.; Prabhakar, S.; Rzepa, H. S.; Williams, D. J. *Chem. Commun.* **1984**, 276. Hexamethylenete-tramine and NIS, see: (c) Raatikainen, K.; Rissanen, K. *Chem. Sci.* **2012**, *3*, 1235. Alkylated DABCO with Br₂, see: (d) Wang, Y.-M.; Wu, J.; Hoong, C.; Rauniyar, V.; Toste, F. D. J. Am. Chem. Soc. **2012**, *134*, 12928.

⁽¹³⁾ CCDC 879831 (2f) contains the supplementary crystallographic data for this paper. The data can be obtained free of charge from The Cambridge Crystallographic Data Centre via www.ccdc.cam.ac.uk/ data request/cif. See the Supporting Information.

⁽¹⁴⁾ The reaction of **1a** with *N*-bromophthalimide instead of NBS led to a complex mixture that was inseparable.

⁽¹⁵⁾ Indeed, in the experiment we found that all the reactions need to be carried out in the open air. Reactions in a sealed tube would lead to a prolonged reaction time with slightly lowered yields.

⁽¹⁶⁾ The authors would like to thank the reviewers for the valuable suggestion for the proposed mechanism.

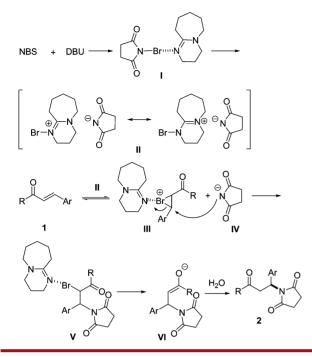
⁽¹⁷⁾ For a recent review of NBS activation by a Lewis base, see: (a) Denmark, S. E.; Kuester, W. E.; Burk, M. T. Angew. Chem., Int. Ed. **2012**, *52*, 2. Selected papers: For NBS/Ph₃P, see: (b) Sakakura, A.; Ukai, A.; Ishihara, K. Nature **2007**, *445*, 900. For Et₂SBr·SbCl₃Br, see: (c) Snyder, S. A.; Treitler, D. S. Angew. Chem., Int. Ed. **2009**, *48*, 7899. For the bromocollidinium ion, see: (d) Cui, X.-L.; Brown, R. S. J. Org. Chem. **2000**, *65*, 5653.

⁽¹⁸⁾ For Lewis base stabilized bromonium intermediates, refer to: (a) Denmark, S. E.; Burk, M. T. *Proc. Natl. Acad. Sci. U.S.A.* 2010, *107*, 20655. (b) Denmark, S. E.; Kuester, W. E.; Burk, M. T. *Angew. Chem., Int. Ed.* 2012, *51*, 10938. (c) Cheng, Y. A.; Chen, T.; Tan, C. K.; Heng, J. J.; Yeung, Y.-Y. J. Am. Chem. Soc. 2012, *134*, 16492.

⁽¹⁹⁾ For Br⁺ transfer via an equilibrium between chalcones 1, electrophilic bromine species II, and the resulting bromonium intermediate III, see: (a) Brown, R. S. *Acc. Chem. Res.* **1997**, *30*, 131. (b) Cui, X.-L.; Brown, R. S. *J. Org. Chem.* **2000**, *65*, 5653.

⁽²⁰⁾ For reviews and papers on halogen bonding, see: (a) Metrangolo, P.; Resnati, G. Halogen Bonding: Fundamentals and Applications; Springer: Berlin, 2008. (b) Metrangolo, P.; Meyer, F.; Pilati, T.; Resnati, G.; Terraneo, G. Angew. Chem., Int. Ed. 2008, 47, 6114. (c) Metrangolo, P.; Neukirch, H.; Pilati, T.; Resnati, G. Acc. Chem. Res. 2005, 38, 386. (d) Auffinger, P. F.; Hays, A.; Westhof, E.; Ho, P. S. Proc. Natl. Acad. Sci. U.S.A. 2004, 101, 16789. (e) Metrangolo, P.; Resnati, G. Chem.—Eur. J. 2001, 7, 2511. (f) Beale, T. M.; Chudzinski, M. G.; Sarwar, M. G.; Taylor, M. S. Chem. Soc. Rev. DOI: 10.1039/c2cs35213c.

Scheme 4. Plausible Mechanism for the Formation of β -Aminoketones 2



assisted by the synergistic effect from both the halogen bond interaction²⁰ between DBU and alkyl bromide and the electron-withdrawing property of the carbonyl group, a positive bromine is abstracted and enolate VI is thus generated.^{21,22} Finally, imidated product **2** is formed via

protonation of VI by a trace amount of water. Obviously, it was the successive bromoamination/debromination by the NBS/DBU combination that led to the β -imidation of chalcones. DBU functions as a nucleophilic promotor to activate NBS (in the bromoamination step) and to further remove the bromine (in the subsequent debromination step).

In conclusion, a novel and efficient one-pot β -amination of chalcones has been developed by using an NBS and DBU combination, in which NBS functions as both electrophilic bromine and nitrogen sources and DBU as a nucleophilic promoter to activate NBS to be a more electrophilic bromine species and to remove the bromine of α -bromoketone. The tandem bromoamination/debromination involved in the whole transformation makes the reaction more intriguing. The reaction features mild conditions, a relatively broad scope, and high efficiency. Further work on the reaction of the NBS/DBU combination with alkenes and alkynes is ongoing in our laboratory.

Acknowledgment. Financial support from the National Natural Science Foundation of China (21172034), Program for New Century Excellent Talents in University (NCET-11-0611), the Department of Science and Technology of Jilin Province (201215002), the Fundamental Research Funds for the Central Universities (11SSXT129), and Open Project of State Key Laboratory of Supramolecular Structure and Materials (SKLSSM2013006) is gratefully acknowledged.

Supporting Information Available. Experimental details and characterization for all new compounds and crystal structure data (CIF file). This material is available free of charge via the Internet at http://pubs.acs.org.

⁽²¹⁾ In this case, DBU can be regarded as an electron donor and ketone as an electron acceptor.

⁽²²⁾ Most probably, molecular oxygen plays a certain role in the transformation of $V \rightarrow VI$.

The authors declare no competing financial interest.